3.2x2.4mm SMD CHIP LED LAMP

PRELIMINARY SPEC



ATTENTION OBSERVE PRECAUTIONS FOR HANDLING **ELECTROSTATIC** DISCHARGE SENSITIVE **DEVICES**

Part Number: APD3224PBC/Z-F01

Blue

Features

- 3.2x2.4mm SMT LED, 2.4mm THICKNESS.
- LOW POWER CONSUMPTION.
- IDEAL FOR BACKLIGHT AND INDICATOR.
- VARIOUS COLORS AND LENS TYPES AVAILABLE.
- PACKAGE: 1500PCS / REEL.
- MOISTURE SENSITIVITY LEVEL : LEVEL 3.
- RoHS COMPLIANT.

Description

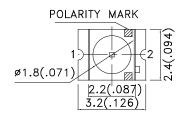
The Blue source color devices are made with InGaN Light Emitting Diode.

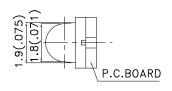
Static electricity and surge damage the LEDS.

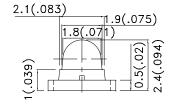
It is recommended to use a wrist band or anti-electrostatic glove when handling the LEDs.

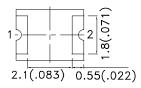
All devices, equipment and machinery must be electrically grounded.

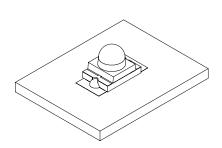
Package Dimensions











- 1. All dimensions are in millimeters (inches).
- 2. Tolerance is $\pm 0.1 (0.004")$ unless otherwise noted.
- 3. Specifications are subject to change without notice.4. The device has a single mounting surface. The device must be mounted according to the specifications.





SPEC NO: DSAH3732 **REV NO: V.1** DATE: JUN/07/2007 PAGE: 1 OF 5 APPROVED: WYNEC CHECKED: Allen Liu DRAWN: Y.L.LI ERP: 1203006769

Selection Guide

Part No.	Dice	Lens Type	lv (mcd) [2] @ 20mA		Viewing Angle [1]
		, , , , , , , , , , , , , , , , , , ,	Min.	Тур.	201/2
APD3224PBC/Z-F01	Blue (InGaN)	WATER CLEAR	1800	3000	20°

- 1. θ1/2 is the angle from optical centerline where the luminous intensity is 1/2 the optical centerline value. 2. Luminous intensity/ luminous Flux: +/-15%.

Electrical / Optical Characteristics at TA=25°C

Symbol	Parameter	Device	Тур.	Max.	Units	Test Conditions
λpeak	Peak Wavelength	Blue	458		nm	IF=20mA
λD [1]	Dominant Wavelength	Blue	465		nm	I=20mA
Δλ1/2	Spectral Line Half-width	Blue	22		nm	IF=20mA
С	Capacitance	Blue	110		pF	VF=0V;f=1MHz
VF [2]	Forward Voltage	Blue	3.2	3.7	V	IF=20mA
lR	Reverse Current	Blue		10	uA	V _R =5V

- 1.Wavelength: +/-1nm.
- 2. Forward Voltage: +/-0.1V.

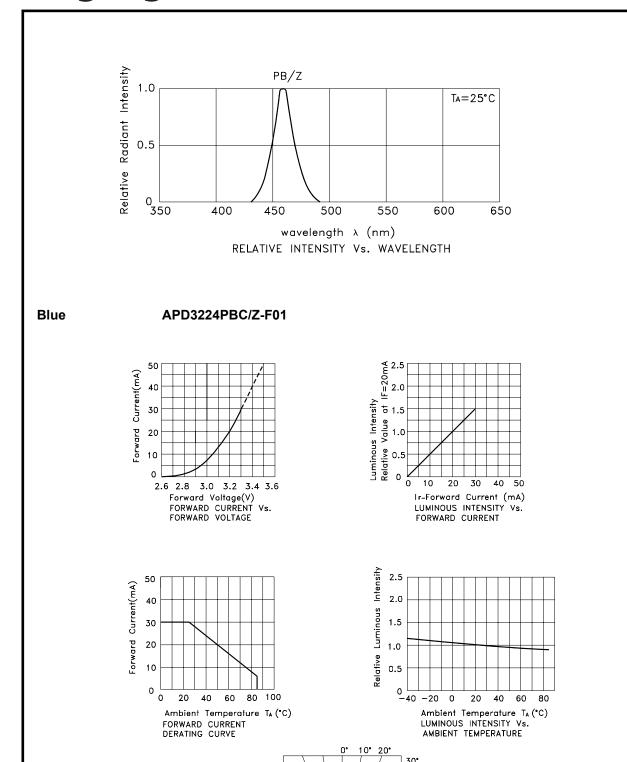
Absolute Maximum Ratings at TA=25°C

Parameter	Blue	Units	
Power dissipation	111	mW	
DC Forward Current	30	mA	
Peak Forward Current [1]	100	mA	
Reverse Voltage	5	V	
Operating Temperature	-40°C To +85°C		
Storage Temperature	-40°C To +85°C		

Note:

1. 1/10 Duty Cycle, 0.1ms Pulse Width.

SPEC NO: DSAH3732 **REV NO: V.1** DATE: JUN/07/2007 PAGE: 2 OF 5 APPROVED: WYNEC **CHECKED: Allen Liu** DRAWN: Y.L.LI ERP: 1203006769



 SPEC NO: DSAH3732
 REV NO: V.1
 DATE: JUN/07/2007
 PAGE: 3 OF 5

 APPROVED: WYNEC
 CHECKED: Allen Liu
 DRAWN: Y.L.LI
 ERP: 1203006769

SPATIAL DISTRIBUTION

1.0

0.7

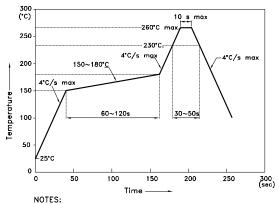
40°

50° 60° 70° 80°

90°

APD3224PBC/Z-F01

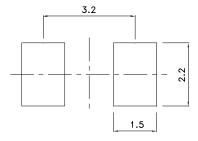
Reflow Soldering Profile For Lead-free SMT Process.



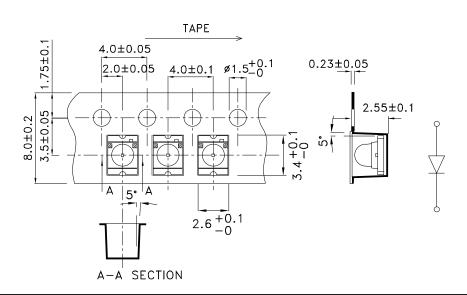
- NOTES:

 1.We recommend the reflow temperature 245°C(+/-5°C).The maximum soldering temperature should be limited to 260°C. 2.Don't cause stress to the epoxy resin while it is exposed to high temperature.
 3.Number of reflow process shall be 2 times or less.

Recommended Soldering Pattern (Units: mm; Tolerance: ± 0.1)



Tape Specifications (Units: mm)



SPEC NO: DSAH3732 APPROVED: WYNEC

REV NO: V.1 CHECKED: Allen Liu **DATE: JUN/07/2007** DRAWN: Y.L.LI

PAGE: 4 OF 5 ERP: 1203006769

45K / 20# BOX

PACKING & LABEL SPECIFICATIONS USER DIRECTION OF FEED LABEL LABEL 1,500pcs / Reel 1 Reel / Bag OUTSIDE LABEL Kingbright Kingbright



SPEC NO: DSAH3732 APPROVED: WYNEC REV NO: V.1 CHECKED: Allen Liu DATE: JUN/07/2007 DRAWN: Y.L.LI PAGE: 5 OF 5 ERP: 1203006769

22.5K / 55# Box